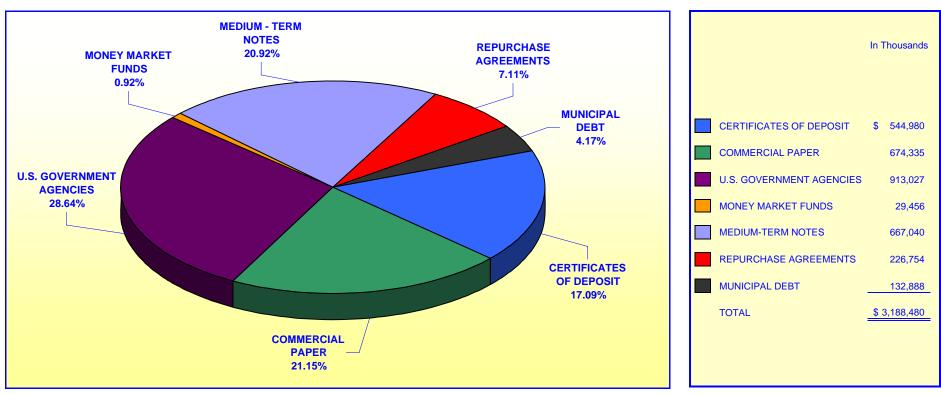
ORANGE COUNTY TREASURER - TAX COLLECTOR ORANGE COUNTY INVESTMENT POOL PORTFOLIO COMPOSITION - COMBINED **

June 30, 2007

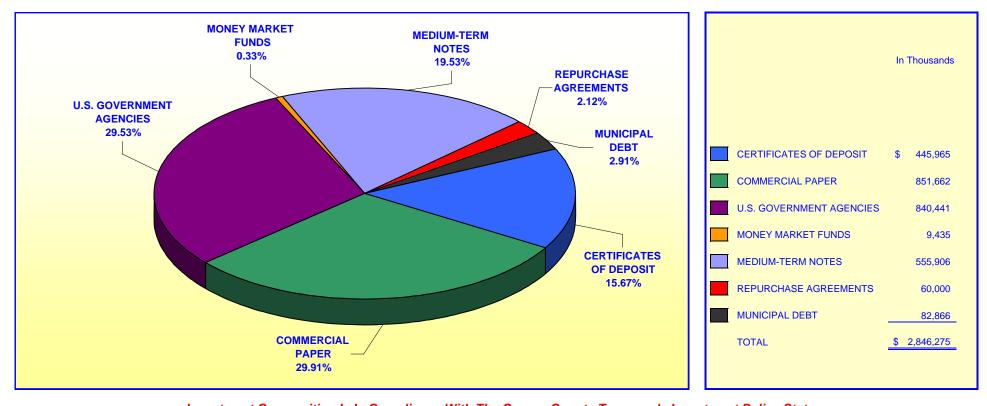


Investment Composition Is In Compliance With The Orange County Treasurer's Investment Policy Statemer

** Calculated Using Market Value at 06/30/2007

ORANGE COUNTY TREASURER - TAX COLLECTOR ORANGE COUNTY EDUCATIONAL INVESTMENT POOL PORTFOLIO COMPOSITION - COMBINED **

June 30, 2007

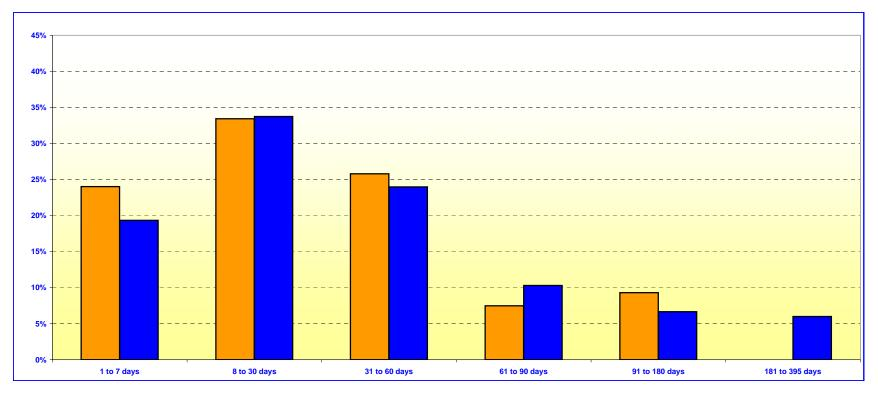


Investment Composition Is In Compliance With The Orange County Treasurer's Investment Policy Statemer

** Calculated Using Market Value at 06/30/2007

ORANGE COUNTY TREASURER - TAX COLLECTOR ORANGE COUNTY MONEY MARKET FUND AND EDUCATIONAL MONEY MARKET FUND MATURITIES DISTRIBUTION

June 30, 2007



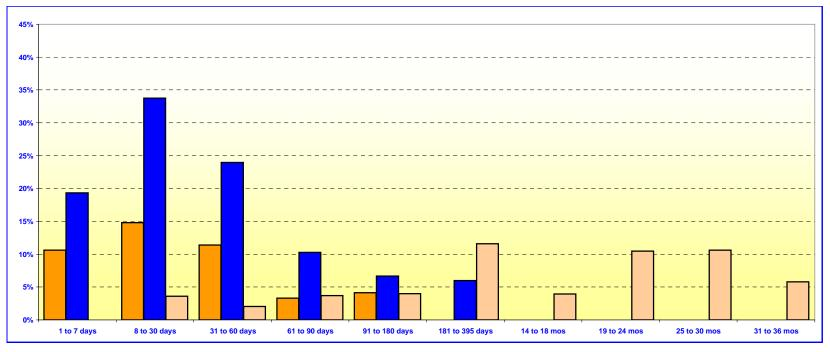
O.C. INVESTMENT POOL MONEY MARKET FUND					
	In T	housands	%		
1 TO 7 DAYS	\$	451,537	24.01%		
8 TO 30 DAYS		628,633	33.42%		
31 TO 60 DAYS		484,945	25.78%		
61 TO 90 DAYS		140,850	7.49%		
91 TO 180 DAYS		175,000	9.30%		
181 TO 395 DAYS		-	0.00%		
TOTAL	\$	1,880,965	100.00%		

O.C. EDUCATIONAL MONEY MARKET FUND					
	In T	housands	%		
1 TO 7 DAYS	\$	348,049	19.33%		
8 TO 30 DAYS		607,392	33.74%		
31 TO 60 DAYS		431,500	23.97%		
61 TO 90 DAYS		185,394	10.30%		
91 TO 180 DAYS		120,000	6.66%		
181 TO 395 DAYS		108,000	6.00%		
TOTAL	\$	1,800,335	100.00%		

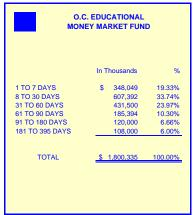
Maturity Limits Are In Compliance With The Orange County Treasurer's Investment Policy Statement

ORANGE COUNTY TREASURER - TAX COLLECTOR ORANGE COUNTY AND EDUCATIONAL INVESTMENT POOLS MATURITIES DISTRIBUTION

June 30, 2007



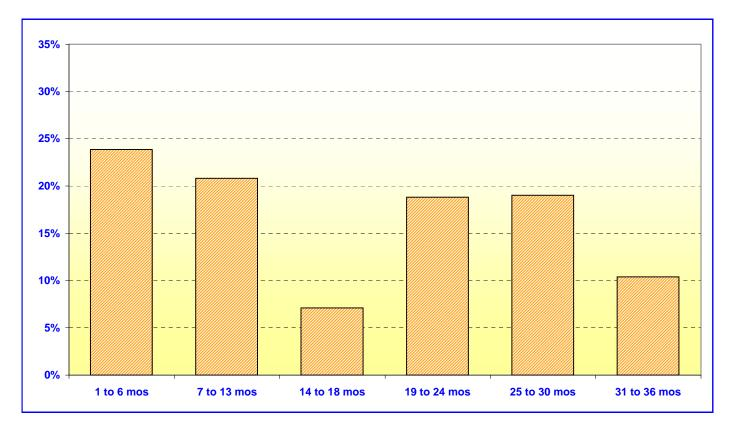
		In Thousands	%
Money Market Fund	1 TO 7 DAYS	\$ 451,537	10.63%
Money Market Fund	8 TO 30 DAYS	628,633	14.80%
Money Market Fund	31 TO 60 DAYS	484,945	11.42%
Money Market Fund	61 TO 90 DAYS	140,850	3.32%
Money Market Fund	91 TO 180 DAYS	175,000	4.12%
Money Market Fund	181 TO 395 DAYS	C	0.00%
Extended Fund	1 TO 7 DAYS	1	0.00%
Extended Fund	8 TO 30 DAYS	152,193	3.58%
Extended Fund	31 TO 60 DAYS	85,920	2.02%
Extended Fund	61 TO 90 DAYS	157,850	3.72%
Extended Fund	91 TO 180 DAYS	168,825	3.97%
Extended Fund	181 TO 395 DAYS	492,667	11.60%
Extended Fund	14 TO 18 MONTHS	168,095	3.96%
Extended Fund	19 TO 24 MONTHS	445,000	10.48%
Extended Fund	25 TO 30 MONTHS	449,959	10.59%
Extended Fund	31 TO 36 MONTHS	246.030	5.79%



Maturity Limits Are In Compliance With The Orange County Treasurer's Investment Policy Statement

ORANGE COUNTY TREASURER - TAX COLLECTOR ORANGE COUNTY INVESTMENT POOL - EXTENDED FUND MATURITIES DISTRIBUTION

June 30, 2007

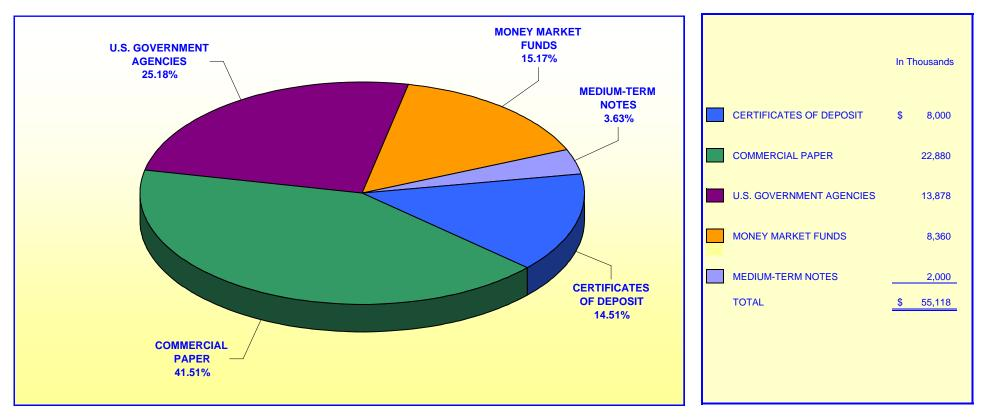


O.C. INVESTMENT POOL EXTENDED FUND					
	I	n Thousands	%		
1 TO 6 MOS	\$	564,788	23.87%		
7 TO 13 MOS		492,667	20.82%		
14 TO 18 MOS		168,095	7.10%		
19 TO 24 MOS		445,000	18.80%		
25 TO 30 MOS		449,959	19.01%		
31 TO 36 MOS	-	246,030	10.40%		
TOTAL	\$	2,366,539	100.00%		

Maturity Limits Are In Compliance With The Orange County Treasurer's Investment Policy Statement

ORANGE COUNTY TREASURER - TAX COLLECTOR JOHN WAYNE AIRPORT INVESTMENT POOL PORTFOLIO COMPOSITION **

June 30, 2007

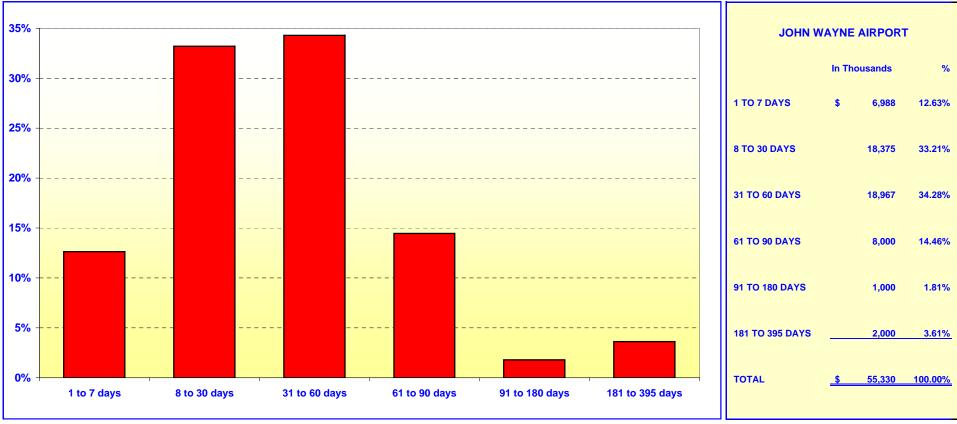


Investment Composition Is In Compliance With The Orange County Treasurer's Investment Policy Statement

** Calculated Using Market Value at 06/30/07

ORANGE COUNTY TREASURER - TAX COLLECTOR JOHN WAYNE AIRPORT INVESTMENT POOL **MATURITIES DISTRIBUTION**

June 30, 2007



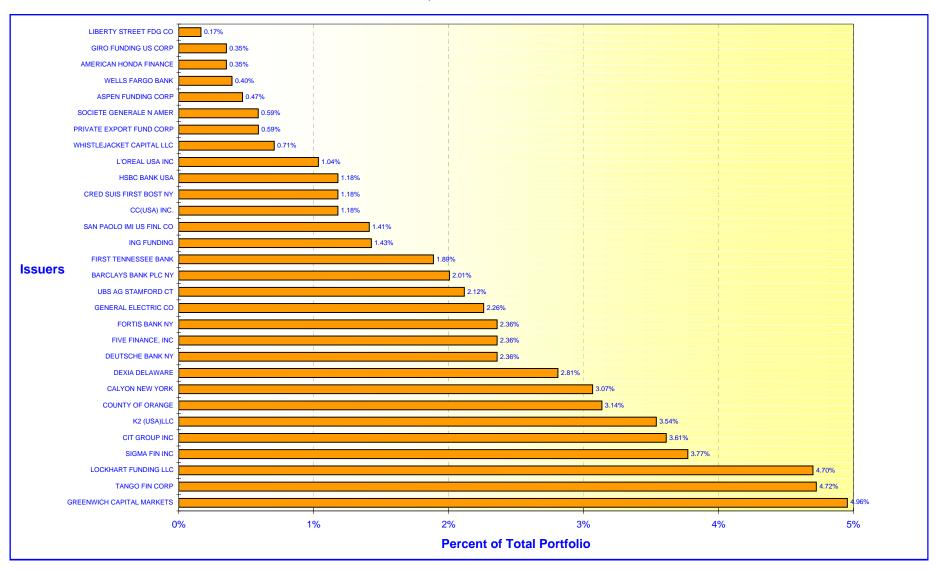
Maturity Limits Are In Compliance With The Orange County Treasurer's Investment Policy Statement

Floating Rate Notes are deemed to have a maturity date equal to their next interest reset date. At June 30, 2007, Floating Rate Notes comprise 3.61% John Wayne Airport

ORANGE COUNTY TREASURER - TAX COLLECTOR

ORANGE COUNTY INVESTMENT POOL - ISSUER CONCENTRATION

June 30, 2007



ORANGE COUNTY TREASURER - TAX COLLECTOR

EDUCATIONAL INVESTMENT POOL - ISSUER CONCENTRATION

June 30, 2007

