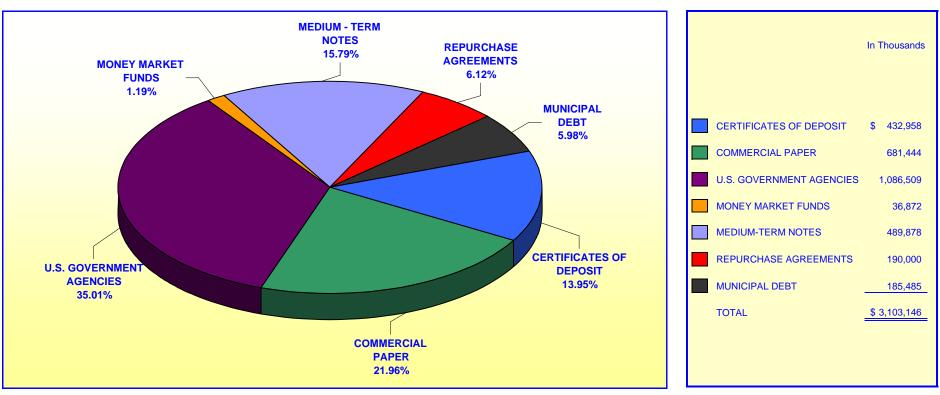
## ORANGE COUNTY TREASURER - TAX COLLECTOR ORANGE COUNTY INVESTMENT POOL PORTFOLIO COMPOSITION - COMBINED \*\*

**January 31, 2007** 

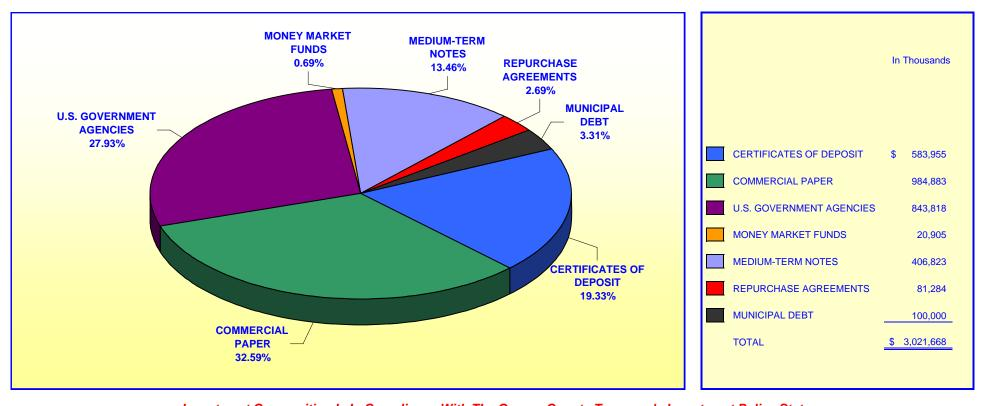


Investment Composition Is In Compliance With The Orange County Treasurer's Investment Policy Statemen

\*\* Calculated Using Market Value at 01/31/2007

## ORANGE COUNTY TREASURER - TAX COLLECTOR ORANGE COUNTY EDUCATIONAL INVESTMENT POOL PORTFOLIO COMPOSITION - COMBINED \*\*

**January 31, 2007** 

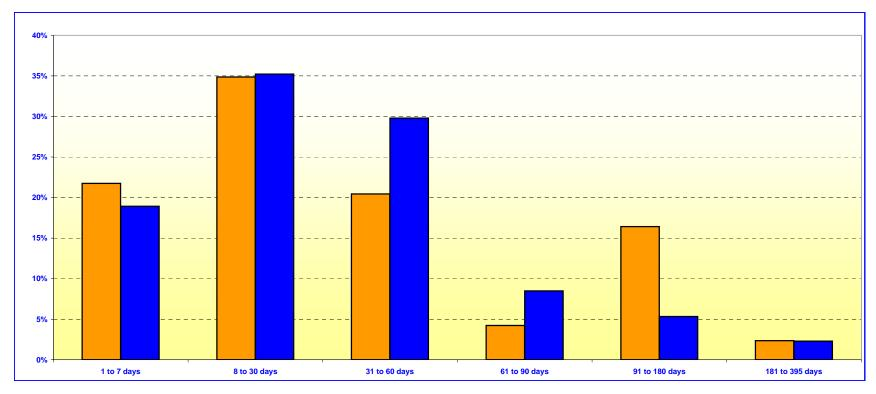


Investment Composition Is In Compliance With The Orange County Treasurer's Investment Policy Statemer

\*\* Calculated Using Market Value at 01/31/2007

### ORANGE COUNTY TREASURER - TAX COLLECTOR ORANGE COUNTY MONEY MARKET FUND AND EDUCATIONAL MONEY MARKET FUND MATURITIES DISTRIBUTION

January 31, 2007



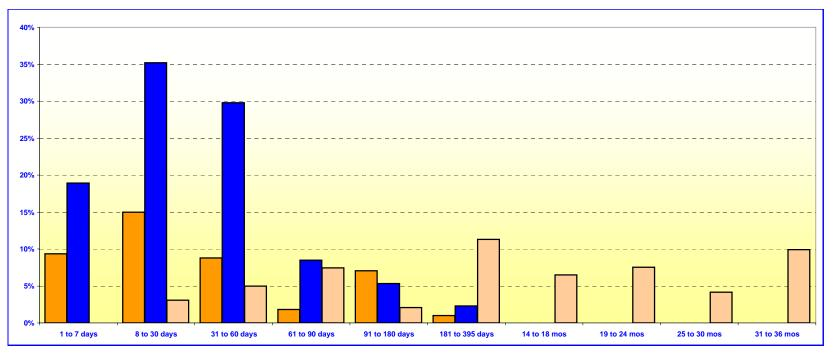
O.C. INVESTMENT POOL MONEY MARKET FUND						
	In T	housands	%			
1 TO 7 DAYS	\$	370,711	21.73%			
8 TO 30 DAYS		594,208	34.85%			
31 TO 60 DAYS		348,350	20.43%			
61 TO 90 DAYS		72,000	4.22%			
91 TO 180 DAYS		280,000	16.42%			
181 TO 395 DAYS		40,000	2.35%			
TOTAL	\$	1,705,269	100.00%			

O.C. EDUCATIONAL MONEY MARKET FUND					
	In T	housands	%		
1 TO 7 DAYS	\$	411,905	18.92%		
8 TO 30 DAYS		766,156	35.20%		
31 TO 60 DAYS		648,082	29.77%		
61 TO 90 DAYS		184,639	8.48%		
91 TO 180 DAYS		115,900	5.33%		
181 TO 395 DAYS		50,000	2.30%		
TOTAL	\$	2,176,682	100.00%		

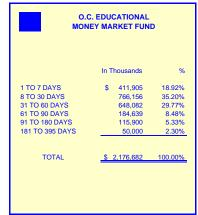
Maturity Limits Are In Compliance With The Orange County Treasurer's Investment Policy Statement

### ORANGE COUNTY TREASURER - TAX COLLECTOR ORANGE COUNTY AND EDUCATIONAL INVESTMENT POOLS MATURITIES DISTRIBUTION

January 31, 2007



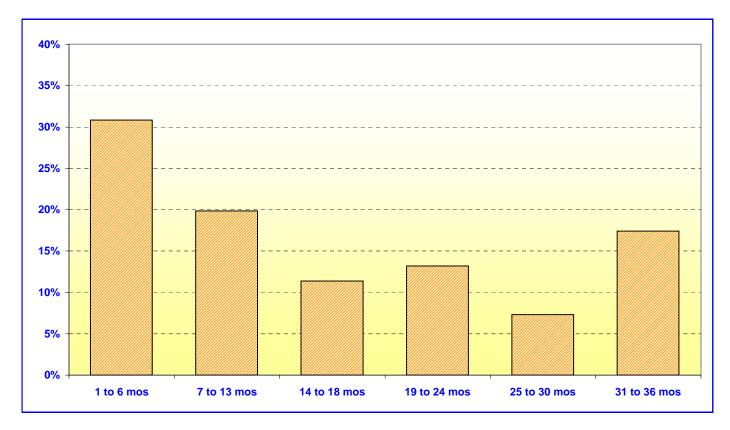
		In Thousands	. %
Money Market Fund	1 TO 7 DAYS	\$ 370,711	9.36%
Money Market Fund	8 TO 30 DAYS	594,208	14.99%
Money Market Fund	31 TO 60 DAYS	348,350	8.79%
Money Market Fund	61 TO 90 DAYS	72,000	1.82%
Money Market Fund	91 TO 180 DAYS	280,000	7.07%
Money Market Fund	181 TO 395 DAYS	40,000	1.01%
Extended Fund	1 TO 7 DAYS	(	0.00%
Extended Fund	8 TO 30 DAYS	121,817	3.07%
Extended Fund	31 TO 60 DAYS	197,465	4.98%
Extended Fund	61 TO 90 DAYS	295,000	7.45%
Extended Fund	91 TO 180 DAYS	82,100	2.07%
Extended Fund	181 TO 395 DAYS	447,575	11.29%
Extended Fund	14 TO 18 MONTHS	257,097	6.49%
Extended Fund	19 TO 24 MONTHS	298,095	7.52%
Extended Fund	25 TO 30 MONTHS	165,375	4.17%
Extended Fund	31 TO 36 MONTHS	393,000	9.92%



Maturity Limits Are In Compliance With The Orange County Treasurer's Investment Policy Statement

# ORANGE COUNTY TREASURER - TAX COLLECTOR ORANGE COUNTY INVESTMENT POOL - EXTENDED FUND MATURITIES DISTRIBUTION

**January 31, 2007** 

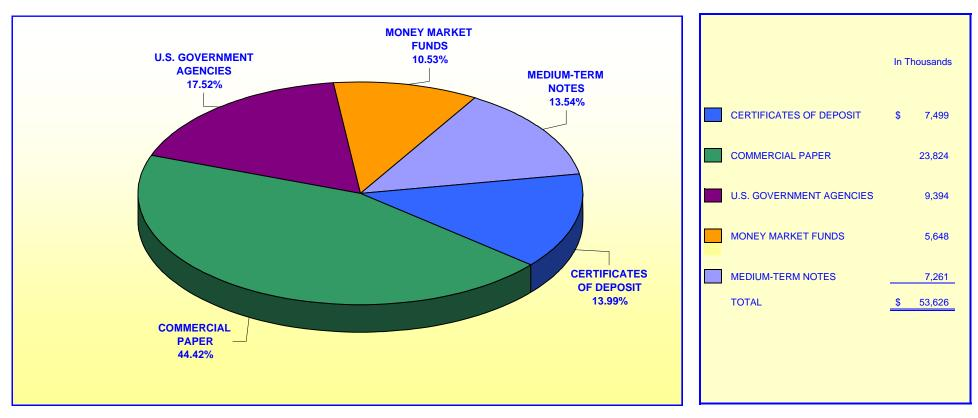


O.C. INVESTMENT POOL EXTENDED FUND					
	b	n Thousands	%		
1 TO 6 MOS	\$	696,382	30.85%		
7 TO 13 MOS		447,575	19.83%		
14 TO 18 MOS		257,097	11.39%		
19 TO 24 MOS		298,095	13.20%		
25 TO 30 MOS		165,375	7.32%		
31 TO 36 MOS		393,000	17.41%		
TOTAL	\$	2,257,524	100.00%		

Maturity Limits Are In Compliance With The Orange County Treasurer's Investment Policy Statement

# ORANGE COUNTY TREASURER - TAX COLLECTOR JOHN WAYNE AIRPORT INVESTMENT POOL PORTFOLIO COMPOSITION \*\*

**January 31, 2007** 

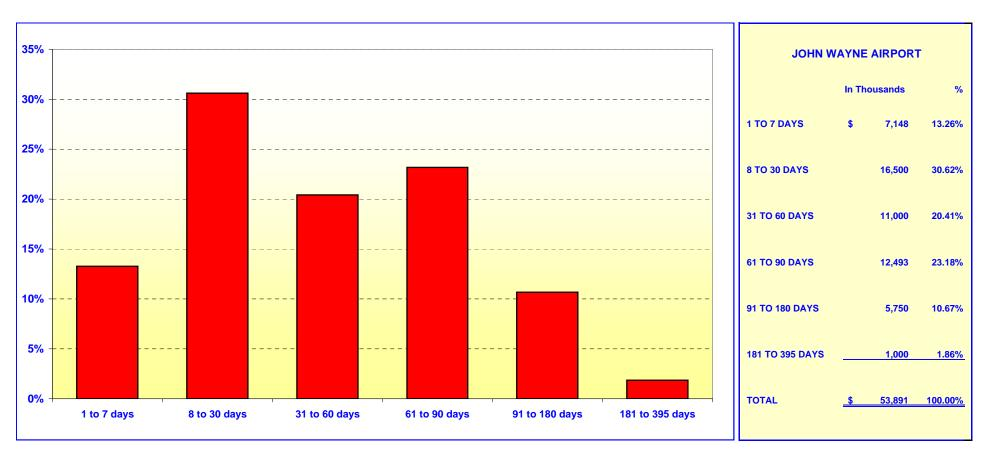


Investment Composition Is In Compliance With The Orange County Treasurer's Investment Policy Statement

\*\* Calculated Using Market Value at 01/31/07

## ORANGE COUNTY TREASURER - TAX COLLECTOR JOHN WAYNE AIRPORT INVESTMENT POOL MATURITIES DISTRIBUTION

January 31, 2007



Maturity Limits Are In Compliance With The Orange County Treasurer's Investment Policy Statement

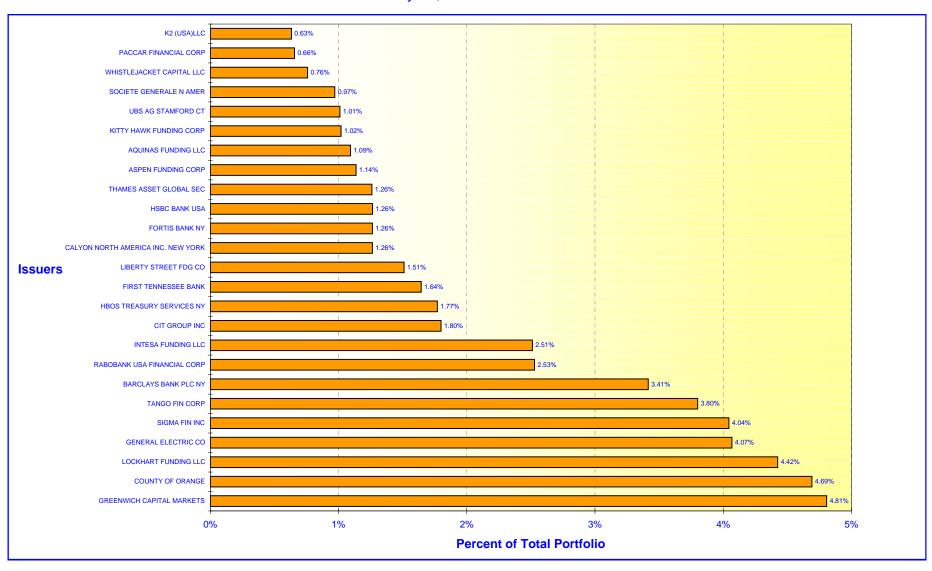
Floating Rate Notes are deemed to have a maturity date equal to their next interest reset date.

At January 31, 2007, Floating Rate Notes comprise 2.78% John Wayne Airport

### **ORANGE COUNTY TREASURER - TAX COLLECTOR**

### ORANGE COUNTY INVESTMENT POOL - ISSUER CONCENTRATION

January 31, 2007



### **ORANGE COUNTY TREASURER - TAX COLLECTOR**

### **EDUCATIONAL INVESTMENT POOL - ISSUER CONCENTRATION**

January 31, 2007

