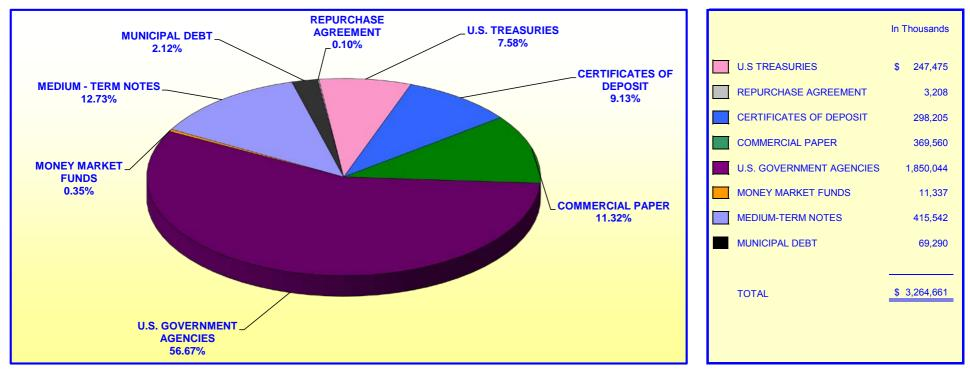
ORANGE COUNTY TREASURER - TAX COLLECTOR ORANGE COUNTY INVESTMENT POOL BY INVESTMENT TYPE

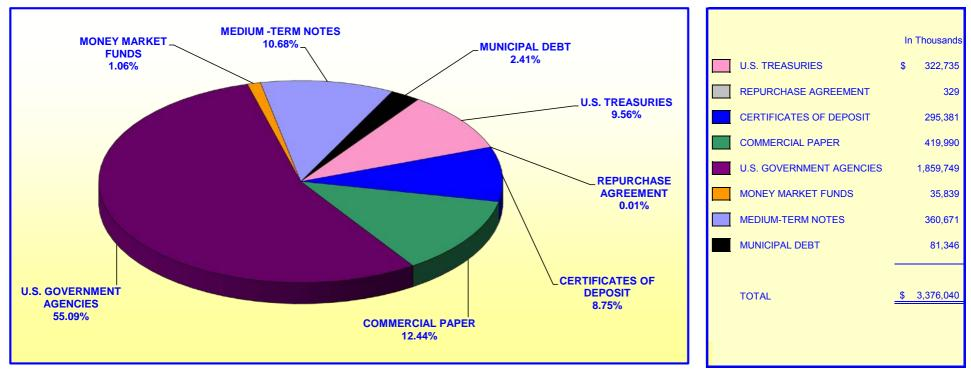
January 31, 2011



Investment Composition Is In Compliance With The Orange County Treasurer's Investment Policy Statement County Investment Pool Includes: Money Market Fund & Extended Fund Calculated Using Market Value at 01/31/2011

ORANGE COUNTY TREASURER - TAX COLLECTOR ORANGE COUNTY EDUCATIONAL INVESTMENT POOL BY INVESTMENT TYPE

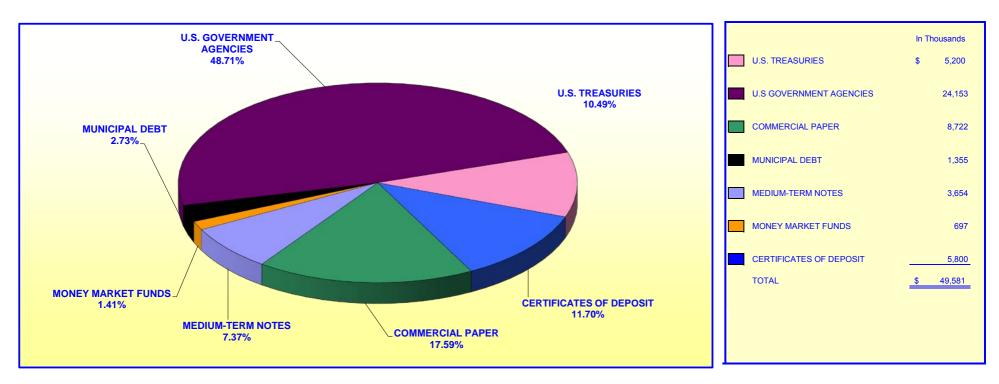
January 31, 2011



Investment Composition Is In Compliance With The Orange County Treasurer's Investment Policy Statement Educational Investment Pool Includes: Money Market Fund & Extended Fund Calculated Using Market Value at 01/31/2011

ORANGE COUNTY TREASURER - TAX COLLECTOR JOHN WAYNE AIRPORT INVESTMENT POOL BY INVESTMENT TYPE

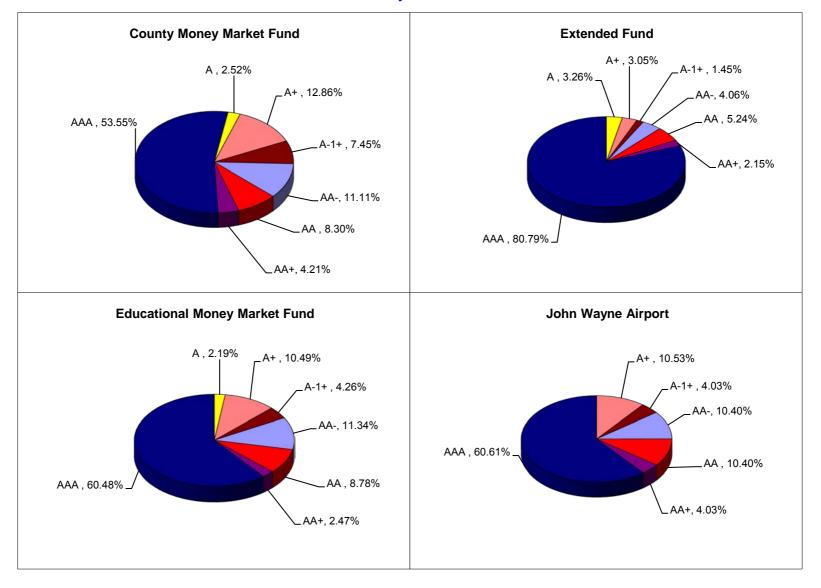
January 31, 2011



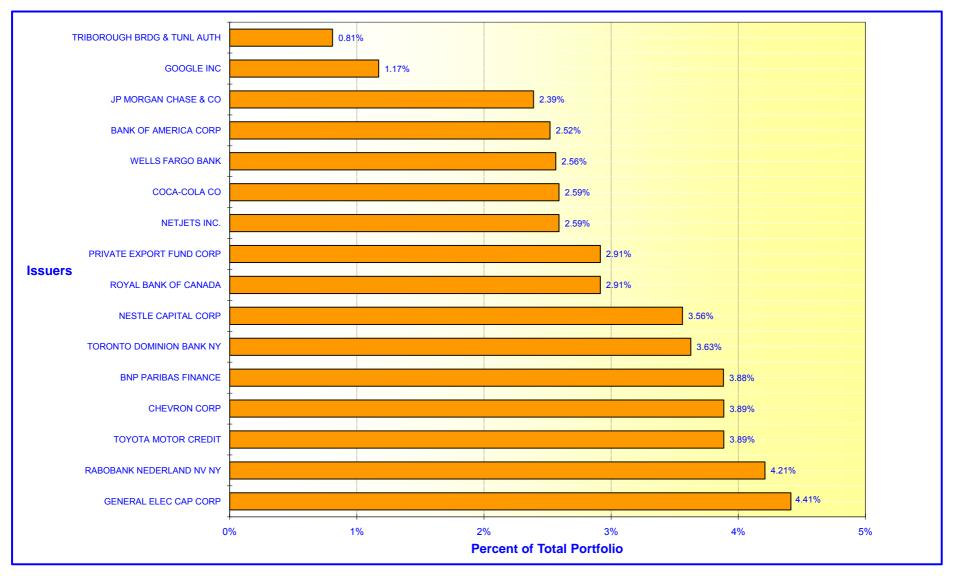
Investment Composition Is In Compliance With The Orange County Treasurer's Investment Policy Statement

Calculated Using Market Value at 01/31/2011

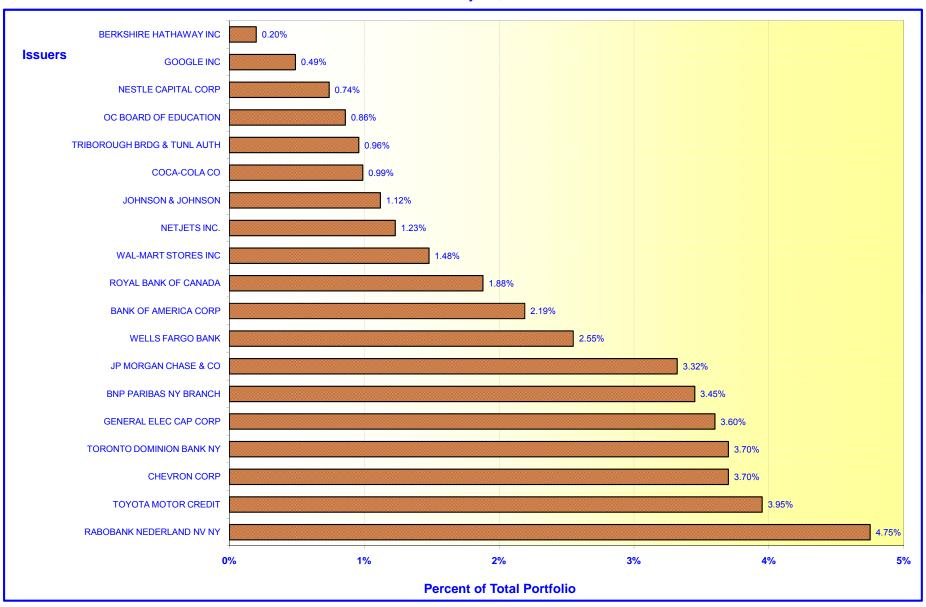
CREDIT QUALITY BY MARKET VALUE



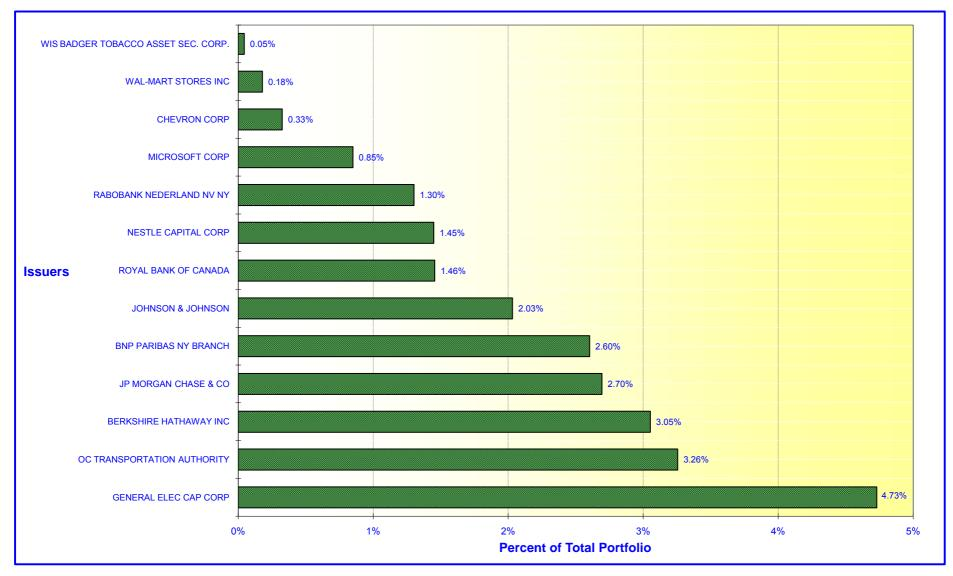
ORANGE COUNTY MONEY MARKET FUND - ISSUER CONCENTRATION



EDUCATIONAL MONEY MARKET FUND - ISSUER CONCENTRATION



ORANGE COUNTY EXTENDED FUND - ISSUER CONCENTRATION



STANDARD &POOR'S Standard & Poor's Financial Services Ratings 55 Water Street New York, NY 212 438 2000 Tel 212 438 5075 Fax

January 10, 2011

Mr. Paul C. Gorman, CPA, CTP Chief Assistant Treasurer – Tax Collector Orange County Treasurer's Office 12 Civic Center Plaza, Room G-76 P.O. Box 4515 Santa Ana, CA 92702-4515

Re: Orange County Educational Money Market Fund

Dear Mr. Gorman:

The purpose of the letter is to affirm the Standard & Poor's "AAAm" Principal Stability Fund Rating for the above-referenced fund.

The rating is not investment, financial, or other advice and you should not and cannot rely upon the rating as such. The rating is based on information supplied to us by you or by your agents but does not represent an audit. We undertake no duty of due diligence or independent verification of any information. The assignment of a rating does not create a fiduciary relationship between us and you or between us and other recipients of the rating. We have not consented to and will not consent to being named an "expert" under the applicable securities laws, including without limitation, Section 7 of the Securities Act of 1933. The rating is not a "market rating" nor is it a recommendation to buy, hold, or sell the obligations.

Standard & Poor's is pleased to have the opportunity to be of service to you. For more information please visit our website at www.standardandpoors.com. If we can be of help in any other way, please contact us. Thank you for choosing Standard & Poor's and we look forward to working with you again.

Very truly yours,

andard floor

Standard & Poor's Ratings Services, a Standard & Poor's Financial Services LLC Business

Analytical Contact: Joel Friedman 212 438 5043

www.standardandpoors.com

STANDARD &POOR'S Standard & Poor's Financial Services Ratings 55 Water Street New York, NY 212 438 2000 Tel 212 438 5075 Fax

January 10, 2011

Mr. Paul C. Gorman, CPA, CTP Chief Assistant Treasurer – Tax Collector Orange County Treasurer's Office 12 Civic Center Plaza, Room G-76 P.O. Box 4515 Santa Ana, CA 92702-4515

Re: Orange County Money Market Fund

Dear Mr. Gorman:

The purpose of the letter is to affirm the Standard & Poor's "AAAm" Principal Stability Fund Rating for the above-referenced fund.

The rating is not investment, financial, or other advice and you should not and cannot rely upon the rating as such. The rating is based on information supplied to us by you or by your agents but does not represent an audit. We undertake no duty of due diligence or independent verification of any information. The assignment of a rating does not create a fiduciary relationship between us and you or between us and other recipients of the rating. We have not consented to and will not consent to being named an "expert" under the applicable securities laws, including without limitation, Section 7 of the Securities Act of 1933. The rating is not a "market rating" nor is it a recommendation to buy, hold, or sell the obligations.

Standard & Poor's is pleased to have the opportunity to be of service to you. For more information please visit our website at www.standardandpoors.com. If we can be of help in any other way, please contact us. Thank you for choosing Standard & Poor's and we look forward to working with you again.

Very truly yours,

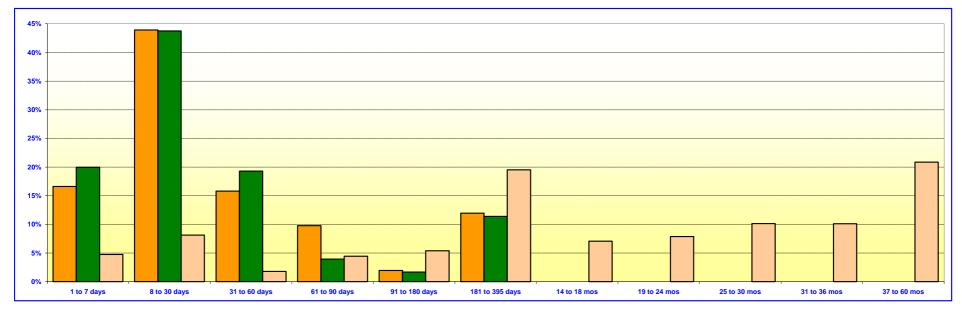
Standard Floors/pe

Standard & Poor's Ratings Services, a Standard & Poor's Financial Services LLC Business

Analytical Contact: Joel Friedman 212 438 5043

ORANGE COUNTY TREASURER - TAX COLLECTOR ORANGE COUNTY AND EDUCATIONAL INVESTMENT POOLS MATURITIES DISTRIBUTION

January 31, 2011



	O.C. INVESTMENT POOL MONEY MARKET FUND			
	In 1	Thousands	%	
1 TO 7 DAYS	\$	256,096	16.61%	
8 TO 30 DAYS		677,647	43.93%	
31 TO 60 DAYS		243,463	15.79%	
61 TO 90 DAYS		150,500	9.76%	
91 TO 180 DAYS		29,995	1.95%	
181 TO 395 DAYS		184,396	11.96%	
TOTAL	\$ 1	1,542,097	100.00%	

		. EDUCATION NEY MARKET			
	In T	housands	%		
1 TO 7 DAYS	\$	404,068	19.97%		
8 TO 30 DAYS		885,452	43.75%		
31 TO 60 DAYS		390,171	19.28%		
61 TO 90 DAYS		79,810	3.94%		
91 TO 180 DAYS		33,900	1.68%		
181 TO 395 DAYS		230,285	11.38%		
TOTAL	\$	2,023,686	100%		

		O.C. INVESTMENT POOL EXTENDED FUND		
	In T	housands	%	
1 TO 7 DAYS	\$	144,425	4.74%	
8 TO 30 DAYS		247,723	8.13%	
31 TO 60 DAYS		54,600	1.79%	
61 TO 90 DAYS		135,202	4.44%	
91 TO 180 DAYS		163,998	5.38%	
181 TO 395 DAYS		594,938	19.52%	
14 TO 18 MONTHS		215,000	7.06%	
19 TO 24 MONTHS		239,618	7.86%	
25 TO 30 MONTHS		308,622	10.13%	
31 TO 36 MONTHS		307,753	10.10%	
37 TO 60 MONTHS		635,520	20.85%	
TOTAL	\$	3,047,399	100.00%	

Maturity Limits Are In Compliance With The Orange County Treasurer's Investment Policy Statement

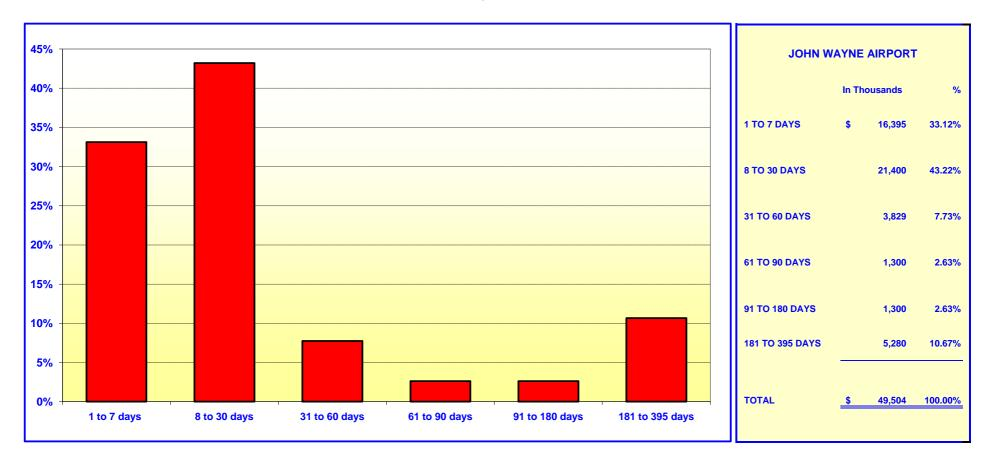
Floating Rate Notes are deemed to have a maturity date equal to their next interest reset date.

At 01/31/2011, Floating Rate Notes comprise 38.98%, 11.99%, and 31.79% of the O.C. Money Market Fund, Extended Fund, and Educational Money Market Fund respectively.

JOHN WAYNE AIRPORT INVESTMENT POOL

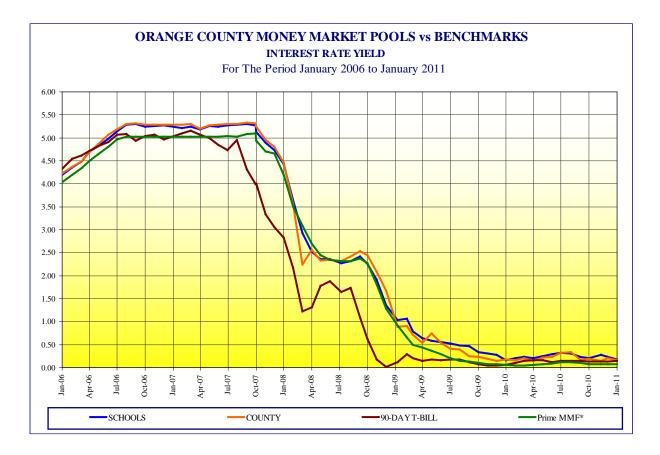
MATURITIES DISTRIBUTION

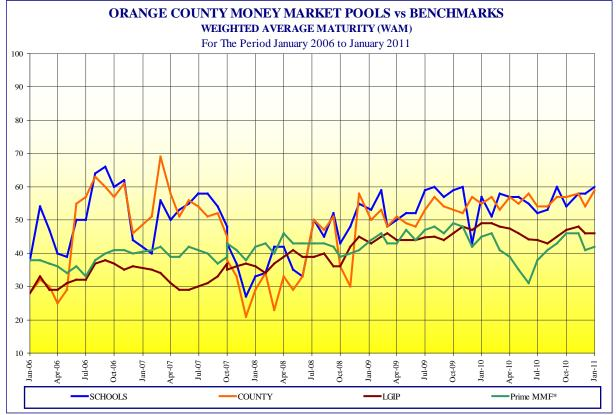
January 31, 2011



Maturity Limits Are In Compliance With The Orange County Treasurer's Investment Policy Statement

Floating Rate Notes are deemed to have a maturity date equal to their next interest reset date. At 01/31/2011, Floating Rate Notes comprise 39.65% of the John Wayne Airport





•Benchmark is Prime MMF; Rated Money Fund Report Averages-Prime Institutional from I-Money Net.

•As of January 31, 2011: Prime MMF Yield - 0.07, WAM 42; LGIP WAM - 46; 90-Day T-Bill - 0.15

ORANGE COUNTY TREASURER-TAX COLLECTOR INVESTMENT POOL YIELDS February 1, 2010 - January 31, 2011

PERIOD ENDING - MONTH / YEAR		NONTH END		ARNINGS	AVERAGE	MONTH			
		MARKET	F	OR MONTH	YIELD FOR	END WAM			
Current Month - January 2011	•	4 5 4 4 70 507	•	057.040	0.000/	50			
County Pool - Money Market Fund	\$	1,544,179,597	\$	357,642	0.26%	59			
Educational Pool - Money Market Fund	\$	2,025,338,400	\$	505,850	0.28%	60			
Extended Fund December 2010	\$	3,071,182,280	\$	2,587,619	0.99%	660			
	¢	1,836,629,503	¢	433,027	0.31%	54			
County Pool - Money Market Fund Educational Pool - Money Market Fund	\$ \$	2,319,553,991	\$ ¢	382,323	0.34%	58 58			
Extended Fund	ф \$	3,066,158,602	\$ \$	2,163,193	0.83%	682			
November 2010	φ	3,000,130,002	φ	2,103,193	0.03 /0	002			
County Pool - Money Market Fund	\$	1,909,825,613	\$	332,186	0.25%	56			
Educational Pool - Money Market Fund	\$	1,294,299,746	\$	397,543	0.37%	60			
Extended Fund	\$	3,076,938,355	\$	4,333,834	1.72%	746			
October 2010	Ψ	0,010,000,000	Ψ	4,000,004	1.7 2 70	140			
County Pool - Money Market Fund	\$	1,391,396,900	\$	310,354	0.30%	57			
Educational Pool - Money Market Fund	\$	1,388,575,150	\$	348,236	0.31%	54			
Extended Fund	\$	3,083,068,752	\$	3,326,034	1.27%	736			
OC Extended Fund B (Sold Serpentine)	\$	-	\$	(7,622,716)	-	-			
September 2010				(,,,,)					
County Pool - Money Market Fund	\$	1,271,251,788	\$	299,296	0.27%	57			
Educational Pool - Money Market Fund	\$	1,392,597,482	\$	388,992	0.33%	60			
Extended Fund	\$	3,072,503,395	\$	4,110,010	1.61%	795			
OC Extended Fund B	\$	34,698,134	\$	-	N/A	248			
August 2010									
County Pool - Money Market Fund	\$	1,416,333,828	\$	505,251	0.44%	54			
Educational Pool - Money Market Fund	\$	1,432,155,046	\$	475,517	0.41%	53			
Extended Fund	\$	3,065,956,379	\$	3,341,027	1.27%	710			
OC Extended Fund B	\$	34,698,134	\$	-	N/A	278			
July 2010									
County Pool - Money Market Fund	\$	1,315,009,875	\$	552,598	0.42%	54			
Educational Pool - Money Market Fund	\$	1,392,481,613	\$	459,872	0.42%	52			
Extended Fund	\$	3,060,507,013	\$	3,191,055	1.23%	511			
OC Extended Fund B	\$	33,248,593	\$	-	N/A	309			
June 2010									
County Pool - Money Market Fund	\$	1,706,187,007	\$	497,327	0.34%	58			
Educational Pool - Money Market Fund	\$	1,349,698,395	\$	450,241	0.39%	55			
Extended Fund	\$	2,799,555,894	\$	3,590,484	1.55%	557			
OC Extended Fund B	\$	33,560,112	\$	-	N/A	340			
May 2010									
County Pool - Money Market Fund	\$	2,041,335,609	\$	593,058	0.32%	55			
Educational Pool - Money Market Fund	\$	1,593,064,172	\$	511,916	0.35%	57			
Extended Fund	\$	2,759,762,530	\$	6,645,732	2.85%	584			
OC Extended Fund B	\$	34,559,137	\$	-	N/A	5			
April 2010	-	0.050.000 700	•	500.000	0.0404				
County Pool - Money Market Fund	\$	2,259,602,732	\$	592,006	0.24%	57			
Educational Pool - Money Market Fund	\$	1,835,314,711	\$	348,913	0.31%	57			
Extended Fund P	\$	2,734,552,743	\$	4,265,867	1.88%	622			
OC Extended Fund B	\$	35,324,110	\$	-	N/A	36			
March 2010	¢	2 101 024 040	¢	E44.040	0.040/	50			
County Pool - Money Market Fund	\$ ¢	2,181,831,316	\$ ¢	541,843	0.31%	53			
Educational Pool - Money Market Fund	\$	1,378,158,717	\$ ¢	401,715	0.33%	58			
Extended Fund R	\$ \$	2,728,999,199	\$ ¢	3,579,192	1.55%	631			
OC Extended Fund B February 2010	¢	36,096,323	\$	-	N/A	66			
County Pool - Money Market Fund	\$	2,091,943,820	\$	421,985	0.26%	57			
Educational Pool - Money Market Fund	э \$	1,443,531,370	Դ Տ	365,965	0.20%	57			
Educational Pool - Money Market Fund Extended Fund	э \$	2,618,244,956		3,680,403	1.82%	51			
OC Extended Fund B	э \$	2,010,244,950 36,578,163	\$ \$	3,000,403	1.02% N/A	97			
				erest Income					
Fiscal Year July 1, 2010 - January 31, 2011	Average Market Value Balance		Interest Income: YTD		YTD Yield	YTD Average			
Orange County Investment Pool	\$	3,259,755,515	\$	11,620,065	0.61%	393			
Orange County Educational Investment Pool	э \$	2,958,614,223	Դ Տ	9,558,681	0.58%	364			
Grange County Educational Investment Pool	φ	2,330,014,223	φ	9,000,001	0.56%	304			